Wyoming Department of Workforce Services Research & Planning

Health Care Workforce Needs in Wyoming: Update 2017

Presented by: Tom Gallagher, R&P Manager Tony Glover, Workforce Information Supervisor

Wyoming Workforce Development Council, July 20, 2017

This presentation is available at: http://doe.state.wy.us/LMI/presentations/wwdc_072017.ppt
The entire publication is available at: http://doe.state.wy.us/lmi/health/2017/Health_Care_Update_2017.pdf

Research & Planning http://doe.state.wy.us/LMI

OUR ORGANIZATION:

R&P is a separate, exclusively statistical entity.

WHAT WE DO:

R&P collects, analyzes, and publishes timely and accurate labor market information (LMI) meeting established statistical standards.

OUR CUSTOMERS:

LMI makes the labor market more efficient by providing the public and the public's representatives with the basis for informed decision making.

Research & Planning's Mission:

To establish an empirically based comprehensive understanding of the labor market: its constituent elements, systems integrating its components, and subsequent outcomes.

How Research & Planning is Funded

- U.S. Department of Labor
 - Bureau of Labor Statistics Contract
 - Employment and Training Administration Workforce Information Grant
 - Unemployment Insurance Grant
- Employment Support Fund

Introduction

- History of health care research and the scope of the research community
- Classification systems
- Barriers to generalizing the report's findings

Nursing in Wyoming, Part One: Supply and Retention

by: Tony Glover, Statistical Analyst

"Turnover data indicate that Wyoming graduates are more likely to remain in Wyoming than out-of-state graduates."

Rederal research suggests our country is currently in the middle of a nursing shortage which will increase substantially over the next decade. The General Accounting Office (GAO) report, "Emerging Nurse Shortages Due to Multiple Factors," states that "national data are not adequate to describe the nature and extent of nurse workforce shortages, nor are the data sufficiently sensitive or current to compare nurse workforce availability across states, specialties, or provider types." Research and Planning's (R&P) analysis is based on Wyoming administrative databases and has

the capacity to answer issues of nurse shortages specifically for the State. Our findings on Wyoming's supply of nurses are similar to many of the conclusions of the GAO report regarding national trends. This article presents part one of a three-part series exploring Wyoming's nursing supply and demand.

Scope

The shortage of nursing-related health care practitioners is not limited to Registered Nurses (RNs) but also includes many of the

September 2002

http://LMI.state.wy.us/

Page 9



Best Practices in State Health Workforce Data and Planning May 15-16, 2012 * Westin Hotel, Alexandria, VA

Thomas Thomas Gallagher

Department of Workforce Services
Office of the Director
Casper, WY

1

From: **Geddie Lojas** <geddiekl@yahoo.com>

Date: Tue, Aug 4, 2015 at 2:34 PM

Subject: Thank you for Survey Use – Washington State University College of Nursing

To: Tom Gallagher < tom.gallagher@wyo.gov >


Hello Tom,

We wanted to thank you for the use of your study Retention of Nurses in Wyoming survey from 2008. It was such a big help when developing the questions to ask for the commuting rural nurses pilot study. We have attached a copy of the thesis and we are in the process of writing up results for an article, and your survey will again be cited and referenced.

Hierarchical Classification Systems

| Industry – North | Example of NAICS Code Structure | | | | |
|-------------------|---|--|--|--|--|
| • | 2-Digit NAICS: 620000 Health Care and Social Assistance | | | | |
| American Industry | 4-Digit NAICS: 621000 Ambulatory Health Care Services | | | | |
| Classification | 5-Digit NAICS: 62111 Offices of Physicians | | | | |
| | 6-Digit NAICS: 621111 Offices of Physicians (except | | | | |
| System (NAICS) | Mental Health Specialists) | | | | |
| | 6-Digit NAICS: 621112 Offices of Physicians, Mental | | | | |
| | Health Specialists | | | | |
| Course of Study – | Example of CIP Code Structure | | | | |
| • | 2-Digit CIP: 510000 Health Professions and Related Programs | | | | |
| Classification of | 4-Digit CIP: 510200 Communication Disorders Sciences and | | | | |
| Instructional | Services | | | | |
| 11100101010101 | 6-Digit CIP: 510204 Audiology/Audiologist & Speech | | | | |
| Programs (CIP) | Language Pathology/Pathologist | | | | |
| | 4-Digit CIP: 513800 Registered Nursing, Nursing | | | | |
| | Administration, Nursing Research, & Clinical Nursing | | | | |
| | 6-Digit CIP: 513801 Registered Nursing/Registered Nurse | | | | |
| Jobs – Standard | Example of SOC Code Structure | | | | |
| | Major Group: 29-0000 Healthcare Practitioners and Technical | | | | |
| Occupational | Occupations | | | | |
| Classification | Minor Group: 29-1000 Health Diagnosing and Treating | | | | |
| (60.6) | Practitioners | | | | |
| (500) | Broad Occupation: 29-1140 Registered Nurses | | | | |
| | Detailed Occupation: 29-1141 Registered Nurses | | | | |

Key Components of the Health Care System



In Wyoming-

The number of persons working in licensed health care (nurses, physicians, physical therapist assistants, etc.) increased by 11.7% between 2010 and 2015 (Table 5.2), or almost 4 times faster than the total number of all persons working in Wyoming.

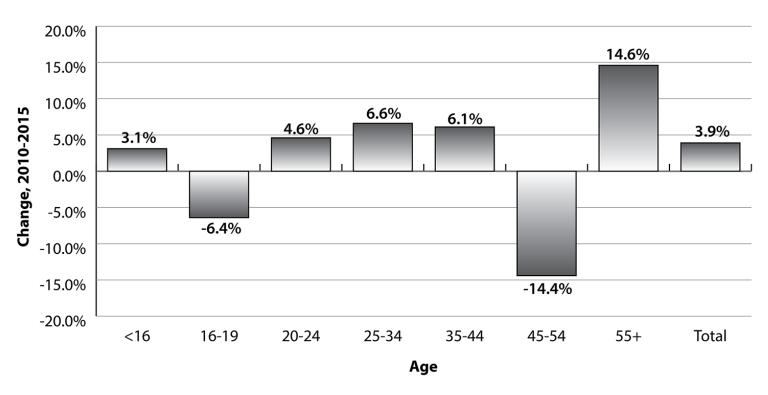
- Why did that happen?
- What are the prospects for the future demand for health care workers?

Drivers in the Demand for Health Care

- Population growth
- Population age
- Educational attainment
- Health care prices
- Business cycle
- Health insurance price and availability
- Public spending

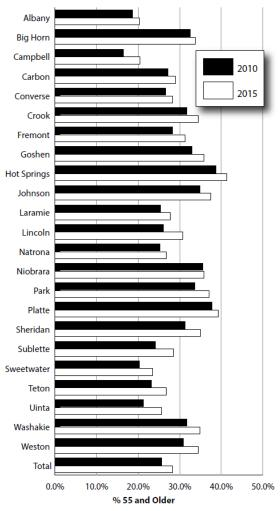
Wyoming's Population Continues to Age

Percentage Change in Wyoming Estimated Population by Age, 2010 to 2015



Source: U.S. Census Bureau. Revised by M. Moore, Research & Planning, WY DWS, 7/18/17.

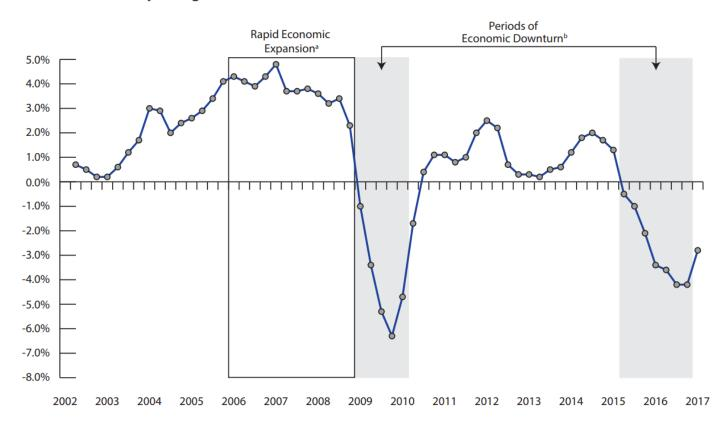
Percent of Wyoming Population Age 55 and Older by County of Residence, 2010 and 2015



Source: U.S. Census Bureau. Revised by L. Knapp and M. Moore, Research & Planning, WY DWS, 2/21/17.

Wyoming's Business Cycle

Over-the-Year Percentage Change in Average Monthly Employment (Jobs Worked) Across All Industries in Wyoming, 2002Q2 to 2017Q1



^aRapid Economic Expansion: 2006Q1 to 2008Q4.

Source: Quarterly Census of Employment and Wages.

Revised by M. Moore, Research & Planning, WY DWS, 7/14/17.

^bPeriods of Economic Downturn: 2009Q1 to 2010Q1 and 2015Q2 to 2016Q4. 2017Q1 data are preliminary.

Per Capita Health Care Spending in Wyoming

Per capita health care spending in Wyoming was slightly more than the national average and increased at a greater rate from 2004 to 2014. Wyoming ranked 10th in the nation in private health insurance spending and 17th in Medicaid spending in 2014 (Lassman et al., 2017).

Lassman, D., et al. (2017). Health Spending By State 1991-2014: Measuring Per Capita Spending By Payers and Programs. *Health Affairs*. doi:10.1377/hlthaff.2017.0416

Persons Working in Wyoming

Table: Total Number of Persons Working in Wyoming at Any Time by Industry and Age, 2008-2010 and 2014-2016

| | | 2008-2010 | | | 2014-2016 | | | | |
|-------------------------|---------------------------|-----------|---------|---------|-----------|---------|---------|---------|-------|
| | | | | Chan | Change | | | Change | |
| Industry | Age | 2008 | 2010 | N | % | 2014 | 2016 | N | % |
| Total, All | <20 | 28,340 | 20,992 | -7,348 | -25.9 | 21,676 | 18,526 | -3,150 | -14.5 |
| Industries | 20-24 | 41,885 | 37,695 | -4,190 | -10.0 | 37,125 | 31,217 | -5,908 | -15.9 |
| | 25-34 | 73,627 | 73,491 | -136 | -0.2 | 77,061 | 68,953 | -8,108 | -10.5 |
| | 35-44 | 61,175 | 58,422 | -2,753 | -4.5 | 61,911 | 59,137 | -2,774 | -4.5 |
| | 45-54 | 70,394 | 65,574 | -4,820 | -6.8 | 58,575 | 53,081 | -5,494 | -9.4 |
| | 55-64 | 45,093 | 48,353 | 3,260 | 7.2 | 52,557 | 50,722 | -1,835 | -3.5 |
| | 65-Up | 13,103 | 13,580 | 477 | 3.6 | 17,114 | 17,689 | 575 | 3.4 |
| | Nonresidents ^a | 48,158 | 33,402 | -14,756 | -30.6 | 42,109 | 44,277 | 2,168 | 5.1 |
| | Total | 381,775 | 351,509 | -30,266 | -7.9 | 368,128 | 343,602 | -24,526 | -6.7 |
| Health Care & | <20 | 1,521 | 1,198 | -323 | -21.2 | 937 | 1,067 | 130 | 13.9 |
| Social Assistance | 20-24 | 3,756 | 3,690 | -66 | -1.8 | 3,702 | 3,684 | -18 | -0.5 |
| | 25-34 | 7,237 | 8,086 | 849 | 11.7 | 8,667 | 8,696 | 29 | 0.3 |
| (NAICS ^b 62) | 35-44 | 6,259 | 6,593 | 334 | 5.3 | 7,045 | 7,220 | 175 | 2.5 |
| | 45-54 | 7,086 | 7,017 | -69 | -1.0 | 6,438 | 6,339 | -99 | -1.5 |
| | 55-64 | 4,865 | 5,401 | 536 | 11.0 | 5,918 | 5,874 | -44 | -0.7 |
| | 65-Up | 1,317 | 1,506 | 189 | 14.4 | 1,884 | 2,007 | 123 | 6.5 |
| | Nonresidents | 1,130 | 955 | -175 | -15.5 | 1,329 | 2,089 | 760 | 57.2 |
| | Total | 33,171 | 34,446 | 1,275 | 3.8 | 35,920 | 36,976 | 1,056 | 2.9 |

^aNonresidents are individuals for whom demographic data are not available.

Source: Wage Records database. Research & Planning, WY DWS.

Prepared by T. Glover and M. Moore, Research & Planning, WY DWS, 5/16/17.

^bNorth American Industry Classification System.

Uncertainty

H.R. 1628 – The American Health Care Act of 2017 – passed the House on May 4, 2017.

In 2010, 29% of Wyoming's population was on either Medicare or Medicaid.

By 2015, the percentage had risen to 30.5%.

Given this level of market volatility, what can we say for sure about the future?

Can the industry and occupational projections for health care be trusted, and serve as a guide for workforce planning?

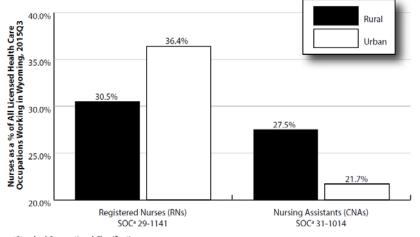
Despite the difficulty, do we still need to understand labor supply issues?

In Wyoming, periods of rapid employment growth followed by rapid decline characterize the labor supply system and result in a state comprised of non-natives. It also means that the role of formal education in the supply chain for labor is more or less important depending upon the business cycle.

| SOC Code, SOC Title | 2010Q3 Totals | 2015Q3 Totals | Change N | % Chango |
|---|------------------|------------------|-----------|-----------|
| SOC Code SOC Title | TOTALS | TOTALS | Change iv | 76 Change |
| 394031 Morticians, Undertakers, and Funeral Directors | 21 | 65 | 44 | 209.5 |
| 312021 Physical Therapist Assistants | 112 | 171 | 59 | 52.7 |
| 291127 Speech-Language Pathologists | 209 | 312 | 103 | 49.3 |
| 211019 Counselors, All Other | 385 | 553 | 168 | 43.6 |
| 291069 Physicians and Surgeons, All Other | 184 | 262 | 78 | 42.4 |
| 211029 Social Workers, All Other | 296 | 408 | 112 | 37.8 |
| 211011 Substance Abuse and Behavioral Disorder Counselors | 55 | 75 | 20 | 36.4 |
| 292034 Radiologic Technologists and Technicians | 482 | 625 | 143 | 29.7 |
| 291123 Physical Therapists | 309 | 385 | 76 | 24.6 |
| 291063 Internists, General | 117 | 145 | 28 | 23.9 |
| 292021 Dental Hygienists | 332 | 411 | 79 | 23.8 |
| 291011 Chiropractors | 69 | 82 | 13 | 18.8 |
| 319091 Dental Assistants | 337 | 400 | 63 | 18.7 |
| 291021 Dentists, General | 183 | 215 | 32 | 17.5 |
| 291122 Occupational Therapists | 308 | 361 | 53 | 17.2 |
| 291065 Pediatricians, General | 42 | 49 | 7 | 16.7 |
| 292052 Pharmacy Technicians | 641 | 743 | 102 | 15.9 |
| 211013 Marriage and Family Therapists | 46 | 53 | 7 | 15.2 |
| 291141 Registered Nurses | 4,899 | 5,625 | 726 | 14.8 |
| 291041 Optometrists | 71 | 81 | 10 | 14.1 |
| 291064 Obstetricians and Gynecologists | 56 | 62 | 6 | 10.7 |
| 291126 Respiratory Therapists | 236 | 257 | 21 | 8.9 |
| 291061 Anesthesiologists | 45 | 49 | 4 | 8.9 |
| 291081 Podiatrists | 12 | 13 | 1 | 8.3 |
| 291067 Surgeons | 126 | 133 | 7 | 5.6 |
| 291066 Psychiatrists | 34 | 34 | - | 0.0 |
| 292092 Hearing Aid Specialists | 11 | 11 | - | 0.0 |
| 291051 Pharmacists | 579 | 566 | (13) | -2.2 |
| 311014 Nursing Assistants (CNAs) | 4,323 | 4,149 | (174) | -4.0 |
| 291062 Family and General Practitioners | 242 | 224 | (18) | -7.4 |
| 292061 Licensed Practical and Licensed Vocational Nurses | 784 | 724 | (60) | -7.7 |
| 291181 Audiologists | 26 | 24 | (2) | -7.7 |
| 193031 Clinical, Counseling, and School Psychologists | 101 | 86 | (15) | -14.9 |
| 394011 Embalmers | 44 | 2 | (42) | -95.5 |
| Totals | 15,725 | 17,558 | 1,833 | 11.7 |

Number and Percent Change in Persons Working in Licensed Health Care Occupations Across All Industries in Wyoming from 2010Q3 to 2015Q3.

Figure 5.1: Nurses as a Percentage of Individuals Working in All Licensed Health Care Occupations in Health Care & Social Assistance (NAICS^b 62) in Wyoming 2015Q3



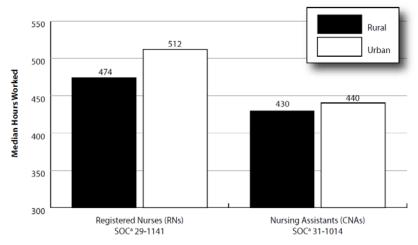
^{*}Standard Occupational Classification.

North American Industry Classification System.

Source: Workforce Data Quality Initiative (WDQI) custom extract.

Prepared by M. Moore, Research & Planning, WY DWS, 4/6/17.

Figure 5.2: Median Quarterly Hours Worked by Registered Nurses (RNs) and Nursing Assistants (CNAs) in Health Care & Social Assistance (NAICS^b 62) in Rural and Urban Areas in Wyoming 2015Q3



^{*}Standard Occupational Classification.

*North American Industry Classification System.

Source: Workforce Data Quality Initiative (WDQI) custom extract.

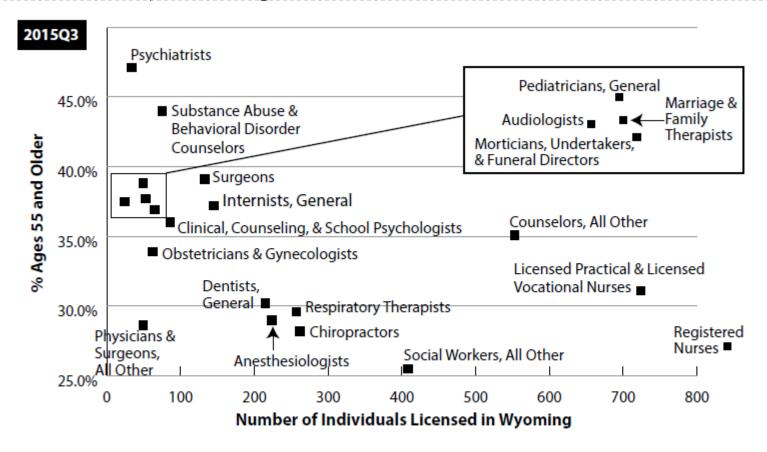
Prepared by M. Moore, Research & Planning, WY DWS, 4/6/17.

Certified Nursing Assistants in Wyoming

Table 4.4: Employment and Wages by Post-Certification Educational Attainment from UW/WCCC 5 Years After Certification Date for CNAs Who Held a Certificate in 2010 (N=5,833).

| Approximate Year | Year Relative to Cert. Date | | Total | Never Enrolled /No Degree | Enrolled /No Degree | Certificate Only | Associate's Only | Certificate & Associate's | Bachelor's Only | | |
|---------------------|--------------------------------------|---|-------|------------------------------------|---------------------------|---------------------|---------------------|---------------------------------|--------------------|--------|--------|
| 2015 | 5 | N | 4,506 | 2,081 | 1, 4 00 | 74 | 441 | 206 | 195 | | |
| | | % | 100.0 | 46.2 | 31.1 | 1.6 | 9.8 | 4.6 | 4.3 | | |
| | | | | Median Annual Wage (\$) | 24,189 | 24,859 | 20,419 | 24,719 | 28,247 | 33,170 | 39,023 |

Licensed Health Care Occupations in Which Individuals Age 55 and Older Made up at Least 25% of the Total, 2015Q3



Source: Workforce Data Quality Initiative (WDQI) custom extract.

Prepared by M. Moore, Research & Planning, WY DWS, 3/24/17.

Excerpted from Health Care Workforce Needs in Wyoming: Update 2017 (in press).

Key Takeaways

- ▶ ~25,000 fewer consumers of health care in Wyoming
- Population is aging
- Aging is occurring unevenly across the state
- Unstable labor market
- Per capita health care spending is increasing
- Health care occupations associated with caring for an aging population are seeing some of the greatest increases
- Only a small percentage of Certified Nursing Assistants go on to complete a degree program at a Wyoming college or university
- Health care workforce is aging

Topics We Did Not Cover (But Should Have)

Palliative Care

"Treatments intended to provide relief from the symptoms and stress of serious chronic disease, such as pain, nausea, dizziness, anxiety, and depression, as opposed to the disease itself." – The Pew Charitable Trusts

Ollove, M. (2017). Why Some Patients Aren't Getting Palliative Care. Retrieved from The Pew Charitable Trusts website: http://www.pewtrusts.org/en/research-and-analysis/blogs/stateline/2017/07/10/why-some-patients-arent-getting-palliative-care?

"Also if there is agreement on a framework of team based care in the country and how many areas this is applied in Wyoming, that would be helpful. It might be beyond the scope of the study, but identifying 'panel sizes' or practice size by these newer delivery organizational models could allow an alternative projection of need if the state for example incentivized practitioners organizing themselves into these types of structures for delivery care."

- J.S. (personal communication, October 28, 2016)

Alaska draws major federal funding to shore up individual health insurance market

"Alaska will receive more than \$300 million in new funding over the next five years to shore up the state's individual health insurance market, federal officials announced Tuesday.

The waiver program draws its name from Section 1332 of the Affordable Care Act, which allows states to apply for an 'innovation waiver' when they try new strategies aimed at offering high-quality and affordable health insurance...

'We're still concerned for Alaska, though,' CMS Administrator Seema Verma said in an interview Tuesday. 'I think having just one insurer, that means that there's not enough choices for people in Alaska. We think that this is an important step forward to at least stabilizing the marketplace'" (Martinson, 2017).

Martinson, E. (2017, July 12). Alaska draws major federal funding to shore up individual health insurance market. *Alaska Dispatch News*. Retrieved from http://www.adn.com

May 2016 Occupational Employment Statistics Jobs

| | Home Health Aides | Personal Care Aides | | | | |
|---|-------------------|---------------------|--|--|--|--|
| Employment | 880 | 1,890 | | | | |
| Median Hourly Wage | \$13.21 | \$10.85 | | | | |
| Annual Wage | \$26,680 | \$23,090 | | | | |
| Data source: https://www.bls.gov/oes/current/oes_wy.htm | | | | | | |

"Many direct care workers – home health aides, nursing assistants, and direct support professionals... – struggle to make ends meet. Despite the physical and social skills required, direct care workers are some of the lowest-paid workers in the nation, on par with fast-food workers." Oh, S. (2017). The future of work is the low-wage health care job. Retrieved from http://www.vox.com

What R&P Needs: Feedback

From: Christine McGrath <christine.mcgrath@wyo.gov>

Date: Thu, Jun 22, 2017 at 9:29 AM

Subject: New from Research & Planning: Licensed Health Care Occupation Tables

lo:

The Research & Planning (R&P) section of the Wyoming Department of Workforce Services has published new tables on licensed health care occupations in Wyoming that include employment numbers, wages, and hours worked. The new tables are available at http://doe.state.wy.us/LMI/health/2017/Health_Care_Update_2017_Ch5_Appendix_Tables.pdf.

From: Mary E. Burman <MBurman@uwyo.edu>

Date: Thu, Jul 6, 2017 at 1:48 PM

Subject: RE: New from Research & Planning: Licensed Health Care Occupation Tables

To: Tom Gallagher <tom.gallagher@wyo.gov>

Hi Tom: This is REALLY helpful! A small group of us has been meeting and I'll let you know how we use the information. We are debating about our next steps but may write a "white paper" on long-term care in Wyoming and use the data as part of that.

Recommendations for Future Monitoring

Persons Working in Selected Licensed Health Care Occupations Across All Industries in Wyoming by Age, 2015Q3 (Table A15)

| SOC ^a Code | Occupation | | <=34 | 35-44 | 45-54 | 55+ | Non.b | Total |
|-----------------------|--|-----------|---------------|---------------|---------------|---------------|------------|-----------------|
| 211011 | Substance Abuse & Behavioral Disorder Counselors | N Row% | 8 10.7 | 15 20.0 | 19 25.3 | 33 44.0 | 0.0 | 75 100.0 |
| 211019 | Counselors, All Other | N Row% | 116 21.0 | 131 23.7 | N/D N/D | 194 35.1 | N/D N/D | 553 100.0 |
| 211029 | Social Workers, All Other | N Row% | 90 22. I | 106 26.0 | 108 26.5 | 104 25.5 | 0.0 | 408 100.0 |
| 291021 | Dentists, General | N Row% | 44 20.5 | 61 28.4 | 40 18.6 | 65 30.2 | 5 2.3 | 215 100.0 |
| 291041 | Optometrists | N Row% | 15 18.5 | 24 29.6 | 23 28.4 | 19 23.5 | 0.0 | 81 100.0 |
| 291051 | Pharmacists | N Row% | 183 32.3 | 145 25.6 | 90 15.9 | 138 24.4 | 10 1.8 | 566 100.0 |
| 291062 | Family & General Practitioners | N Row% | N/D N/D | 56 25.0 | 85 37.9 | 65 29.0 | N/D N/D | 224 100.0 |
| 291064 | Obstetricians & Gynecologists | N Row% | N/D N/D | 10 16.1 | 28 45.2 | 21 33.9 | N/D N/D | 62 100.0 |
| 291141 | Registered Nurses | N Row% | 1,544 27.4 | 1,403 24.9 | 1,131 20.1 | 1,449 25.8 | 98 1.7 | 5,625 100.0 |
| 311014 | Nursing Assistants | N Row% | 2,469 59.5 | 674 16.2 | 515 12.4 | 475 11.4 | 16 0.4 | 4,149 100.0 |
| | Total | N Row% | 6,204 35.3 | 4,013 22.9 | 3,322 18.9 | 3,770 21.5 | 249 1.4 | 17,558 100.0 |

³²

^aStandard Occupational Classification.

^bNonresidents are individuals for whom demographic data are not available.

There is No Funding in WIOA for R&P

Tom Gallagher, Manager tom.gallagher@wyo.gov

Research & Planning Wyoming Department of Workforce Services PO Box 2760 246 S. Center St. Casper, WY 82601 (307) 473-3807



Research & Planning Wyoming DWS

<u>DWS-RESEARCHPLANNING@wyo.gov</u> <u>http://wyomingLMI.org</u>

