RESEARCH & PLANNING: YOUR Source for Labor Market Information

Presented to SHRM, Gillette, WY

March 12, 2014

Research & Planning Wyoming Department of Workforce Services

http://wyomingLMI.gov



Research & Planning Wyoming DWS



Research & Planning http://doe.state.wy.us/LMI/oes.htm

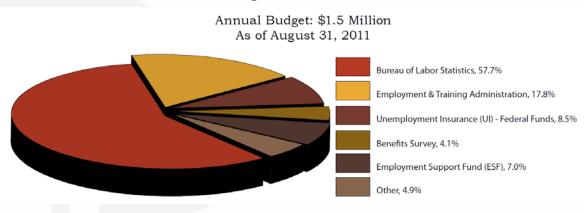
WHAT WE DO:

R&P collects, analyzes, and publishes timely and accurate labor market information (LMI) meeting established statistical standards.

OUR CUSTOMERS:

LMI makes the labor market more efficient by

providing the public and the public's representatives with the basis for informed decision making.



Agenda

Indicators of labor supply in Wyoming

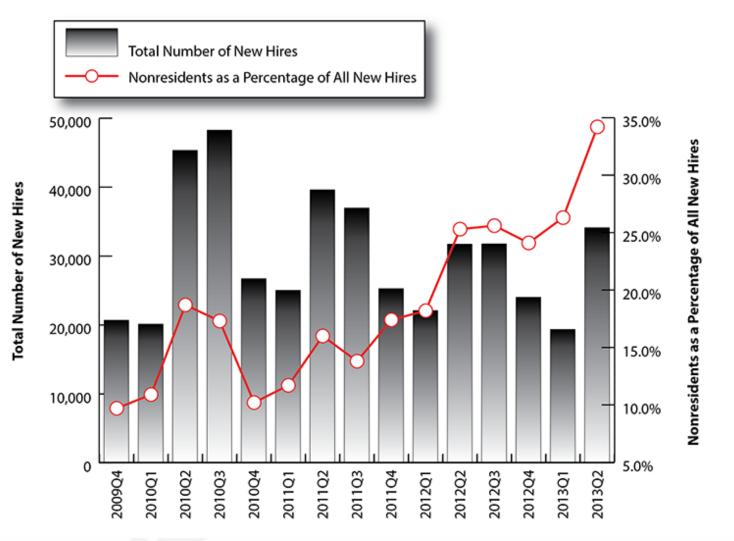
Indicators of labor demand in Wyoming

Questions

Supply

Nonresidents: The Disposable Workforce

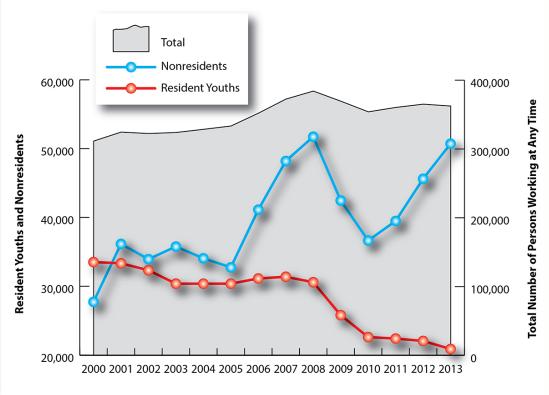
Total Number of New Hires and Nonresidents as a Percentage of All New Hires in Wyoming, 2009Q4-2013Q2



5

Nonresidents and Resident Youths

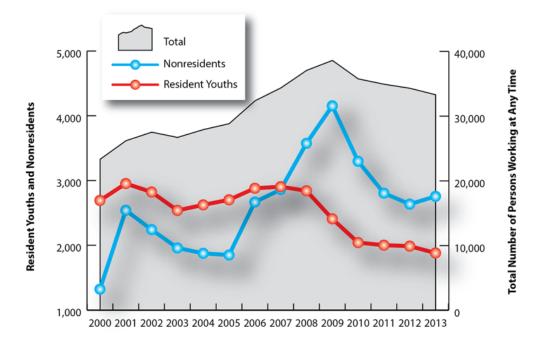
Total Number of Resident Youths and Nonresidents Working in Wyoming at Any Time, 2000-2013



Source: Earnings in Wyoming by County, Industry, Age and Gender, 2000-2013. Nonresidents: "individuals without a Wyoming-issued driver's license or at least four quarters of work history in Wyoming" (Jones, 2002). Resident Youths: Individuals 19 and younger who possess a Wyoming driver's license.

Nonresidents and Resident Youths

Total Number of Resident Youths and Nonresidents Working in Campbell County at Any Time, 2000-2013



Source: Earnings in Wyoming by County, Industry, Age and Gender, 2000-2013. Nonresidents: "individuals without a Wyoming-issued driver's license or at least four quarters of work history in Wyoming" (Jones, 2002). Resident Youths: Individuals 19 and younger who possess a Wyoming driver's license.

Potential Training Opportunities

Top 10 Occupations for Nonresident New Hires Requiring More than a High School Diploma, 2011-12

				Total	Nonres	idents	Wages	Turnover
Rank	SOC Code	Occupation	Education	N	N	Row %	Average Hourly Wage	% Employed 1 Quarter After Hire
1	47-2073	Operating Engineers and Other Construction Equipment	Post Secondary	3,614	705	19.5	\$18.00	69.0%
2	51-4121	Welders, Cutters, Solderers, and Brazers	Post Secondary	2,499	531	21.3	\$18.00	73.3%
3	47-2111	Electricians	Post Secondary	2,211	235	10.6	\$24.00	65.8%
4	11-1021	General and Operations Managers	Associates	1,354	177	13.1	\$31.25	93.7%
5	49-9071	Maintenance and Repair Workers, General	Post Secondary	1,590	165	10.4	\$13.50	83.2%
6	31-1014	Nursing Assistants	Post Secondary	1,958	135	6.9	\$12.00	87.3%
7	11-9021	Construction Managers	Bachelors	306	132	43.1	\$43.26	86.1%
8	17-3031	Surveying and Mapping Technicians	Associates	300	113	37.7	\$16.00	69.7%
9	49-9041	Industrial Machinery Mechanics	Post Secondary	859	111	13.0	\$20.00	90.4%
10	53-7021	Crane and Tower Operators	Post Secondary	379	108	28.4	\$22.72	82.8%
	, All Occupation Occupations	ons Requiring More than a H	ligh School Diploma	<i>40,488</i> 200,555	<i>5,023</i> 26,917	<i>12.4%</i> 13.4%	\$14.50	76.4%

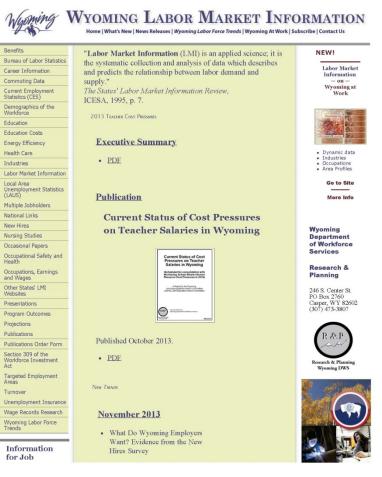
At least 1 in 5 new hires for this occupation was a nonresident.

Local Area Unemployment Statistics (LAUS) http://doe.state.wy.us/LMI/laus.htm

- Estimates the unemployment rate and a count of the labor force employed and unemployed – in an area.
- LAUS is a count of persons, not jobs
- Based on where people live
- Answers:
 - How is my local economy doing?

Labor Market Information www.wyomingLMI.gov

Wyoming Labor Market Information



http://doe.state.wy.us/lmi/[2/3/2014 10:11:19 AM]

10

Local Area Unemployment Statistics http://doe.state.wy.us/LMI/laus.htm

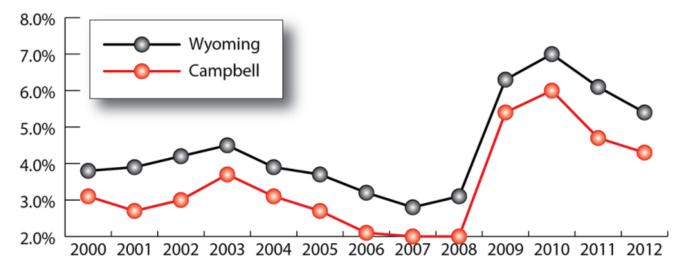
Wyoming Labor Market Information

Benefits Bureau of Labor Statistics	Local Area	NEW!
Career Information Commut Current Statistics (Unemployment Statistics (LAUS)	Labor Market Information — on — Wyoming at Work
Demographics or Workforce Education Education Costs		
Energy Efficiency 2 Foreign Labor Certification Health Care	Monthly Estimates of Civilian Labor Force, Employment and Unemployment for Wyoming, Metropolitan Statistical Areas, and 23 counties	Dynamic data Industries Occupations Area Profiles
Industries Labor Market Information Local Area Unemployment Statistics (LAUS)	 Latest estimates of Civilian Labor Force and Unemployment for, Wyoming (News Release) Map: Wyoming's 23 Counties and 	Go to Site
Multiple Jobholders National Links New Hires Nursing Studies	3 Largest Citics	Wyoming Department of Workforce Services
Occasional Papers Occupational Safety and Health Occupations, Earnings and Wages	 U.S. Bureau of Labor Statistics' LAUS website U.S. Bureau of Labor Statistics Glossary of Terms 	Research & Planning 246 S. Center St.
Presentations Program Outcomes		PO Box 2760 Casper, WY 82602 (307) 473-3807
Projections Publications Publications Order Form		Research & Planning
Section 309 of the Workforce Investment Act Targeted Employment Areas		Wyoming DWS
ureas urnover Jnemployment Insurance Vage Records Research Vyoming Labor Force		

http://doe.state.wy.us/lmi/laus.htm[6/13/2013 10:25:46 AM]

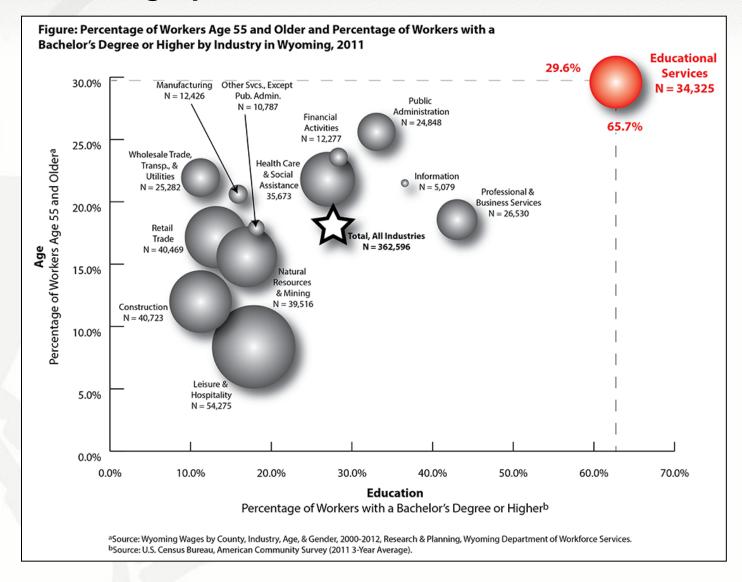
Local Area Unemployment Statistics http://doe.state.wy.us/LMI/laus.htm

Unemployment Rates for Wyoming and Campbell County, 2000-2012

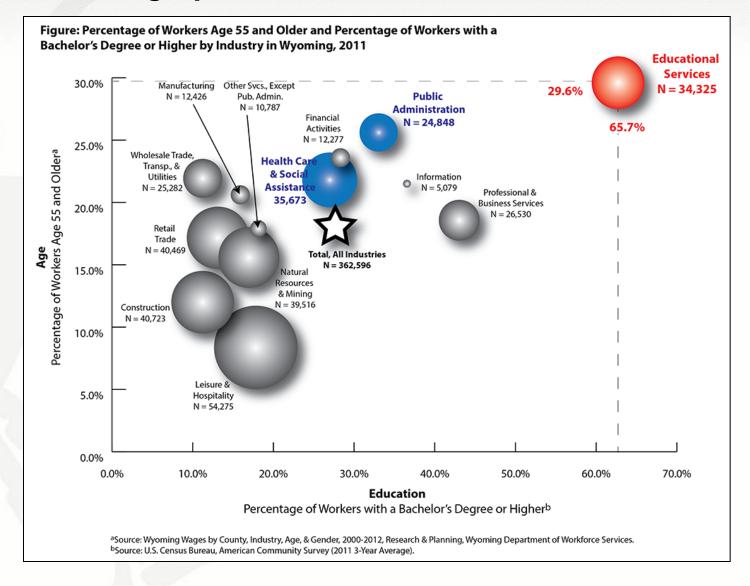


Source: Local Area Unemployment Statistics (LAUS). Research & Planning, WY Department of Workforce Services.

Demographics and Educational Attainment

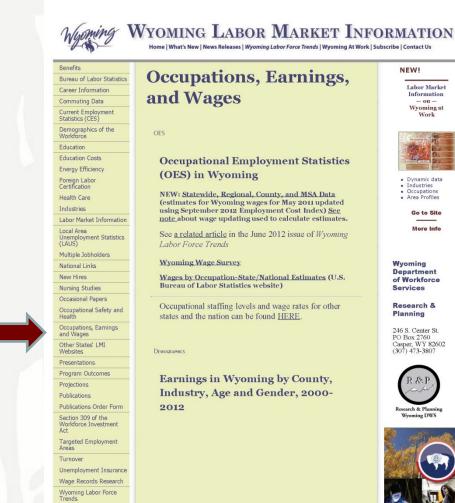


Demographics and Educational Attainment



Demand

Occupational Employment Statistics (OES) Wage and Staffing Employer Survey http://doe.state.wy.us/LMI/oes.htm



Information - 011 -Wyoming at Work

Labor Market

NEW!



 Dynamic data Industries Occupations Area Profiles

> Go to Site More Info

Wyoming Department of Workforce Services

Research & Planning

246 S. Center St. PO Box 2760 Casper, WY 82602 (307) 473-3807





http://doe.state.wy.us/lmi/oes.htm[6/14/2013 9:58:17 AM]

Wyoming Labor Market Information

Occupational Employment Statistics http://doe.state.wy.us/LMI/oes.htm

Estimated Employment and Mean Wage for Selected Occupations in Campbell County and Wyoming, September 2013

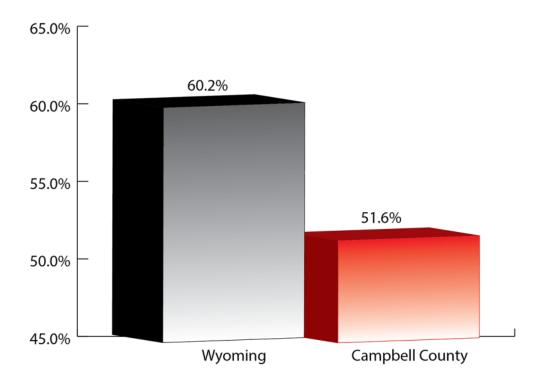
		Wyomi	ng	Campbell C	ounty
	Occupation	Estimated	Mean	Estimated	Mean
Occupation	Code	Employment	Wage	Employment	Wage
Transportation and Material Moving	53-0000	23,160	\$20.87	2,760	\$22.31
Occupations					
Heavy and Tractor-Trailer Truck Drivers	53-3032	6,610	\$22.44	820	\$23.11
Excavating and Loading Machine and	53-7032	1,080	\$25.99	570	\$28.82
Dragline Operators					
Laborers and Freight, Stock, and	53-7062	2320	\$14.90	290	\$16.73
Material Movers, Hand					

Source: Occupational Employment Statistics (OES).

Research & Planning, Wyoming Department of Workforce Services & U.S. Bureau of Labor Statistics.

Earnings by Gender in Campbell County http://doe.state.wy.us/LMI/earnings_tables/2013/index.html

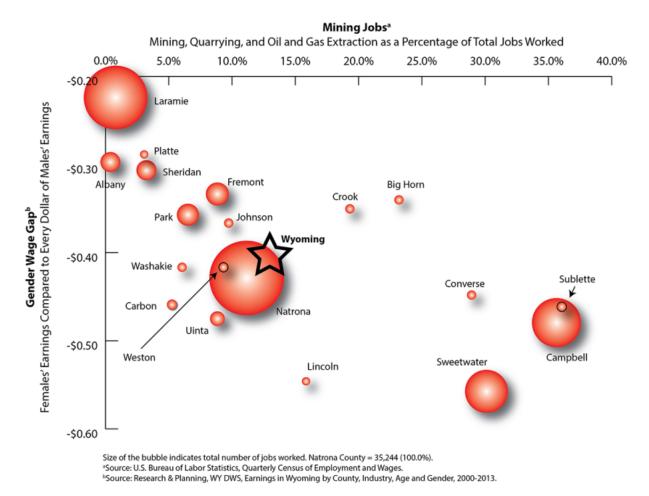
Gender Wage Gap Females' Earnings as a Percentage of Males' Earnings in Campbell County and Wyoming, 2013



Source: Earnings in Wyoming by County, Industry, Age and Gender, 2000-2013 Research & Planning, WY Department of Workforce Services

Earnings by Gender, County, and Industry http://doe.state.wy.us/LMI/earnings_tables/2013/index.html

Gender Wage Gap and Mining Jobs in Wyoming by County, 2012




Benefits in Wyoming http://doe.state.wy.us/LMI/benefits.htm

Table 8: Percentage of Full- and Part-Time Workers Offered Selected Benefits in Wyoming by Number of Employees Per Firm, 2011

benenits in wyonning by Nambe				ees Per	r Firm
Benefit Type	1-4			20-49	
Full-Time Employees	_	_	_		_
Child Care	1.2%	3.1%	2.0%	3.6%	13.4%
Dental Plan	23.6%	35.2%	44.1%	60.6%	87.6%
Dependent Health Insurance	26.0%	40.5%	49.6%	63.4%	90.6%
Educational/Tuition Assistance	21.1%	21.8%	27.6%	36.7%	67.3%
Flexible Spending Account	12.6%	13.2%	18.8%	31.5%	72.4%
Health Insurance	33.9%	49.0%	58.3%	69.8%	91.8%
Life Insurance	20.8%	29.3%	41.4%	58.8%	86.9%
Long-Term Disability	11.8%	8.0%	14.7%	24.5%	67.3%
Paid Holidays	54.8%	62.0%	62.2%	72.1%	88.5%
Paid Personal Leave	18.6%	23.2%	26.9%	28.0%	41.9%
Paid Sick Leave	24.7%	31.2%	32.5%	36.2%	63.4%
Paid Vacation	45.2%	59.5%	63.5%	76.1%	78.9%
Retirement Plan	31.3%	40.2%	50.1%	66.5%	88.6%
Short-Term Disability	11.5%	10.4%	18.5%	23.8%	54.7%
Vision Plan	10.7%	18.6%	27.8%	48.7%	73.4%
Part-Time Employees					
Child Care	0.6%	0.9%	2.3%	1.3%	12.4%
Dental Plan	1.5%	2.2%	3.3%	4.4%	17.5%
Dependent Health Insurance	1.6%	1.1%	3.3%	2.4%	14.6%
Educational/Tuition Assistance	6.6%	7.5%	11.0%	7.9%	17.7%
Flexible Spending Account	0.8%	0.6%	2.5%	1.6%	22.4%
Health Insurance	2.1%	1.7%	3.8%	2.2%	17.9%
Life Insurance	1.2%	0.6%	0.9%	7.8%	16.1%
Long-Term Disability	0.4%	0.4%	0.3%	1.8%	9.5%
Paid Holidays	15.2%	10.8%	14.8%	19.1%	24.5%
Paid Personal Leave	6.2%	3.2%	7.7%	4.2%	21.7%
Paid Sick Leave	4.2%	4.6%	4.9%	4.4%	26.0%
Paid Vacation	8.6%	7.6%	13.2%	19.8%	16.1%
Retirement Plan	6.3%	8.2%	8.6%	9.6%	43.4%
Short-Term Disability	0.4%	1.1%	0.5%	2.6%	8.2%
Vision Plan	0.4%	0.4%	1.2%	2.6%	15.3%

Industry and Occupational Projections

http://doe.state.wy.us/LMI/projections.htm



The North American Industry Classification System codes describe industries; it is not a system for classifying occupations.

- Example 1. An IT specialist who works for a police agency would be counted under police agencies, not IT companies.
 Example 2. If a report shows 100,000 workers in the Electrical Contracting
 - industry, this does not mean that there are 100,000 people who work as electrical contractors. These firms may employ accountants, receptionists, and other workers who would be included in the 100,000 total.

*Standard Occupational Classification. ^bNorth American Industry Classification System. Source: Bureau of Labor Statistics.

Industry (NAICS):

The type of firm for which a person works

Occupation (SOC):

A specific task or set of tasks performed by an individual

Note: Projections based on historical trend line. Cannot account for certain factors.

Projections http://doe.state.wy.us/LMI/projections.htm

Cheyenne MSA Industry Occupational Projections 2012 to 2022.

			Projected	Net Change	Percent Change	Projected	Net Change	Percent Change	Annual Openings	Annual Openings
SOC		Base Employment	Employment	2012 to	2012 to	Employment	2012 to	2012 to	Net	Replacement
Code	SOC Title	2012	2014	2014	2014	2022	2022	2022	Change	Need
21-	Educational, Vocational, and									
1012	School Counselors	188	198	10	5.3	237	49	26.3	5	20
Averag	e Hourly Wage: \$30.85	Typical Education: Mas	sters Degree							
Averag	e Annual Wage: \$64,161	Under Educated: 2.7	Typically Edu	icated: 96.8	3 Ove	r Educated: 0.4	17			
21-	Child, Family, and School									
1021	Social Workers	121	128	7	5.7	156	35	28.6	3	13
Averag	e Hourly Wage: \$22.35	Typical Education: Back	helors Degree							
Averag	e Annual Wage: \$46,485	Under Educated: 0.1	Typically Edu	icated: 63.4	l Ove	r Educated: 36.	.41			

New Hires Survey http://doe.state.wy.us/LMI/newhires.htm

- What it is: R&P survey, started in 2009
- Mailed quarterly to Wyoming employers
- Most recent data is through 2012Q3
- Focuses on the job, not the person
- New hire is someone who has not worked for that employer before

Answers:

- ✓ What skills do employers value?
- ✓ What are employers paying new hires?

New Hires

Top 5 Occupations for Wyoming New Hires by Educational Requirement, 2011-12

SOC Code	Occupation	Ν	%
High School	Diploma	159,860	79.7%
41-2011	Cashiers	9,937	
53-3032	Truck Drivers, Heavy and Tractor-Trailer	8,810	
41-2031	Retail Salespersons	7,232	
37-2012	Maids and Housekeeping Cleaners	<mark>6,66</mark> 8	
35-3021	Combined Food Preparation and Serving Workers	6,347	
Post Second	ary	21,531	10.7%
47-2073	Operating Engineers and Other Construction Equipme	3,614	
51-4121	Welders, Cutters, Solderers, and Brazers	2,499	
47-2111	Electricians	2,211	
31-1014	Nursing Assistants	1,958	
49-9071	Maintenance and Repair Workers, Gen	1,590	
Associate's	Degree	5,670	2.8%
11-1021	General and Operations Managers	1,354	
29-1141	Registered Nurses	1,321	
19-4041	Geological and Petroleum Technicians	569	
17-3031	Surveying and Mapping Technicians	300	
29-2021	Dental Hygienists	235	
Bachelor's D	legree	11,414	5.7%
25-3098	Substitute Teachers	914	
39-9032	Recreation Workers	688	
21-1093	Social and Human Service Assistants	527	
27-2022	Coaches and Scouts	500	
25-2031	Secondary School Teachers, Except Special and Voca	372	
All Other		2,080	1.0%
Total		200,555	100.0%

How R&P's Data Can Help You Respond to Workforce Needs

Summary statistics of skill sets at the occupational level can inform training programs and curriculum development

Turnover trends can help employers anticipate future need

Wage and Benefits surveys can help Wyoming employers prepare competitive compensation packages to retain talent

Wyoming Labor Force Trends

http://doe.state.wy.us/LMI/trends.htm

TRENDS

No second of the entropy is in the second and describe endowed and model interactions around particle and an entropy provide the first entropy of the second second particle and the second particle and the entropy of the second second particle and the second sec

Transmission and a second part of the second part o

11 1011 (Swegine Star-stream) gives its 1011 proprior to the stream approxim

A contraction of the second of the seco

mail, it conserve i the sheld have one page (1), which are a melinete magicant and analysical process of resultance for the employment process is the processor of

CONSISTENT AND A REPORT OF A R

Martin and April 1

<page-header><section-header><section-header><text><text><text><text><text><text><text>

Monthly Features:


Local Area Unemployment Statistics (LAUS) Employment statistics Economic indicators Unemployment Insurance (UI) claims

Quarterly Features:

Quarterly Census of Employment & Wages (QCEW) Wage Records data Quarterly turnover statistics Workers' Compensation Claims

> Sign up for *Wyoming Labor Force Trends* http://doe.state.wy.us/LMI/puborder.htm

Remarks & Prices		-	
	an i		
Į		3	internet inter
	100		Hilling to
Tes II		mainte	275



Questions?

Research & Planning

Wyoming Department of Workforce Services P.O. Box 2760 246 S. Center St. Casper, WY 82601 (307) 473-3807



DWS-RESEARCHPLANNING@wyo.gov http://wyomingLMI.org

Michele Holmes Public Relations Specialist Michele.Holmes@wyo.gov



Research & Planning Wyoming DWS