

An Introduction to Occupational Projections

Presented to
The Wyoming Workforce Development Council
Rawlins, WY
09/25/2009


Presented by
William (Tony) Glover
Wyoming Department of Employment
Research & Planning

william.glover@state.wy.us





Wyoming Quarterly UI/WC Summary Report and Employee Wage Listings





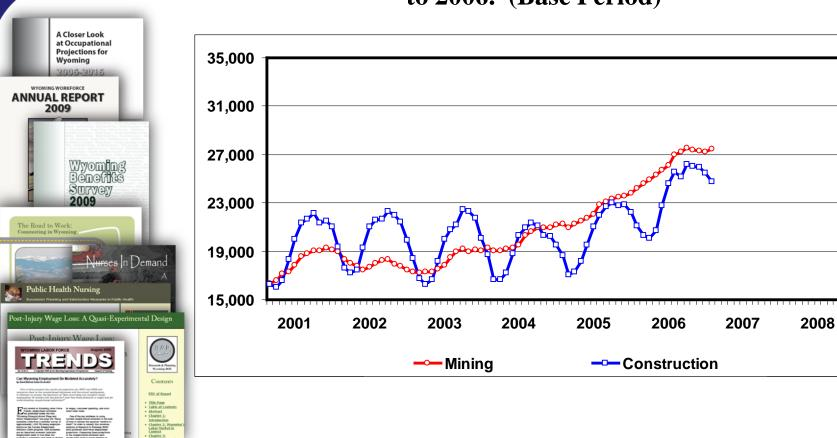
Wyoming Quarterly UI/WC Summary Report and Employee Wage Listings - Collection

- > Research & Planning maintains archived Summary and Wage Listing data to the early 90s.
- > Summary records have the employer account number, employers name, industry, location, employment as of the 12th of each month, and total wages paid by quarter.
- > Wage Listing data have employer account number, employee social security number, and total wages by quarter.
- > Data are retained and used for:
 - > Addressing a wide variety of labor force questions such as training program participation, the impact of injury on subsequent earnings, etc.
 - > Statewide employment projections by Industry and region.





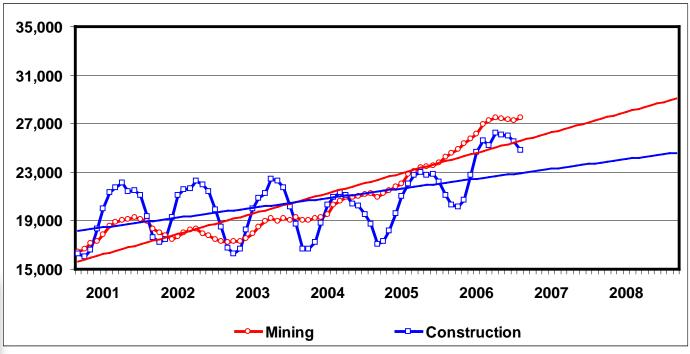
Employment in Mining and Construction by Month 2001 to 2006. (Base Period)





Linear Projection to December 2008 Based on the 2001 to 2006 Base Period Employment Trends in Mining and Construction.

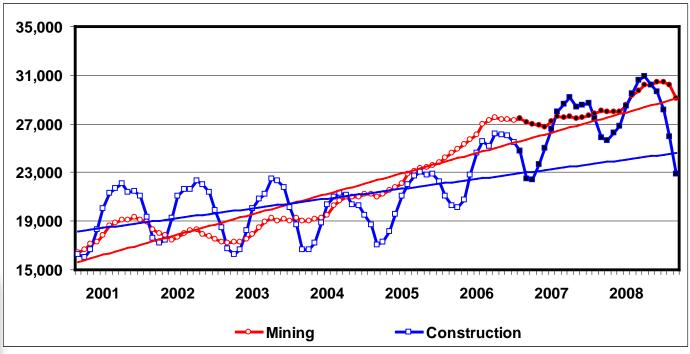






Base Period, Linear Projection, and Actual Employment (What really happened) in Mining and Construction 2007 to 2008.







10/18/2013

Bureau of Labor Statistics, Occupational Employment Statistics - Collection Form

	OCCUPATIONAL EMPLOYMEN OF SOCIAL ASSISTANCE (6240					peration partme			(A)	Form Ap B. No. 122					
A Closer Look at Occupational Projections for Wyoming 2005-2015	this page. Next, please provide the information of them 3, printed directly above your establishment.	asks for information about the occupations and wage ran on requested beginning on page 1 for the employees who nent name. The instructions on pages ii and iii explain be wiv/OES for more information on the OES Program, include the open control of the contro	o worked during or n w to provide the info fing a display of nati	eceived rmation onal, sta	pay for the	e pay perio	d that inc	luded the	e referen	ce date e estima	in ates				
WYOMING WORKFORCE ANNUAL REPORT 2009	Which of the following options described as a softhe reference date also Operating: Go to item 2.	printed in Item 3?	This form asks for employment for th make any nearled	ese emp	oloyees a	ppears at ti	ne top rig	nt corner	of the la	bel. Ple	ase				
The second secon	Temporarily closed during I employees paid for work du	OCCUPATIONAL TITLE AND DESCRIPTION OF DUTIES		NUMBER OF EMPLOYEES IN SELECTED WAGE RANGES (Report Part-time Workers According to an Hourly Rate)											
h - Die bessenze - Deutst Plan - Helf Die Sone - Diet Son - de Stellen Anstelland - Bring Sone - Frende Spreading Assensi und se Sone - Beitre Sone - Anstelle Anstel	worked for pay, report "0" in	DESCRIPTION OF DUTIES		Α	В	C 1		-	G	н	1	J	К	L	T
\$1. "A the Second of Lanced Part of Man Second Carlo C	in the reply envelope provice Permanently out of busines		Hourly (part- time or full-time)	under 57.50	\$7.50 - 9.49	\$9.50 - \$12 11.99 15		5 - \$19.25 24.49	\$24.50 30.99		\$39.25 - 49.74	\$49,75 - 63,24	\$63.25 - 79.99	\$80.00 and over	Total
Wrom8mg	address at the top. Sold or merged: Enter the	Committee of the control of the cont	Annual Salary (full-time only)	under \$15,600	\$15,600 - 1 19,759	19,760 - \$24, 24,959 31,	60 - \$31,72 19 40,03	0 - \$40,040 9 - 50,959	\$50,960	\$64,480 81,639	\$81,640 - 103,479	\$103,450	\$131,580	\$186,400 and over	Employment
Wyoming Benefits	go to item 2.	Financial Managers -	1 than since draft	A	R	C I			G			J		L	T
	New Name: New Address:	(Controller) Plan, direct, and coordinate accounting, insurance, securities, and other financial activities of a department of an establishment.													,
			11-3031					_	_						
The Road to Work: Commuting in Wyoming	Our records show that your main produ- listed below. If they are not, please list lines provided and continue with the re-	Compensation and Benefits Managers - Pian, direct, or coordinate compensation and benefits of an organization. Include job analysis and position de managers.		A	В	C	E	F	G	Н		J	К	L	T
Nurses In Demand		Education Administrators, Preschool and Child Ca Center/Program - Pian, direct, or coordinate the academic and nonacade preschool and child care centers or programs.		A	В	C E	E	F	G	н	1	J	К	L	т
Public Health Nursing Bucknion Planting and Editionalism Measures in Public Health			11-9031												
ost-Injury Wage Loss: A Quasi-Experimental Design		Food Service Managers - Plan, direct, or coordinate activities of an organization serves food and beverages.		A	В	C	Е	F	G	н	1	J	К	L	T
Post-Injury Wage Loss:			11-9051												
TO STATE AND THE REPORT OF THE PROPERTY OF THE	624000	Medical and Health Services Managers - Plan, direct, or coordinate medicine and health service clinics, managed care organizations, public health age organizations.		A	В	C	E	F	G	н	1	J	K	L	Т
Recent & Planning Typining DOL Can Worring Englishment Flagment State (197)			11-9111												
Conception of the control of the con		Social and Community Service Managers - (Public Welfare Director, Volunteer Services Managorganize, or coordinate the activities of a social service community outreach organization. Oversee the progras budget and poli	program or m or organization's	A	В	C D	E	E	G	н	1	J	К	L	Т
When it is the root frequency of the control of the		624000	11-9151			2						100			



Bureau of Labor Statistics, Occupational Employment Statistics - Collection Form

- ➤ The OES program produces employment and wage estimates for about 800 occupations. These are estimates of the number of people employed in certain occupations, and estimates of the wages paid to them.
- ➤ R&P maintains annual OES data in like format (using NAICS and SOC) from 2002 to present.
- ➤ Quarterly UI/WC data allow us to understand and project employment by Industry and Region. OES data lends itself to an understanding of the occupational distribution of employment within the industry and changes in that distribution over time.





Occupational Employment Statistics - Estimated Employment by Year



Occupation	2003	2004	2005	2006	2007
	5,069	5,401	5,500	6,111	6,454
	2,493	2,588	3,325	3,746	4,906
	3,578	3,656	3,938	4,009	4,255
	1,889	2,126	2,958	3,234	3,493
	1,942	2,020	2,024	1,946	1,983



Occupational Employment Statistics -Electricians by Major Industry Employment



Occupation	Industry	2003	2007	Net	%
	All	1942	1983	+ 41	+ 2.1 %
		1261	1340	+ 79	+ 6.3 %
		325	378	+ 53	+ 16.3 %
		156	73	- 83	- 53.2 %
		109	68	- 41	- 37.6 %



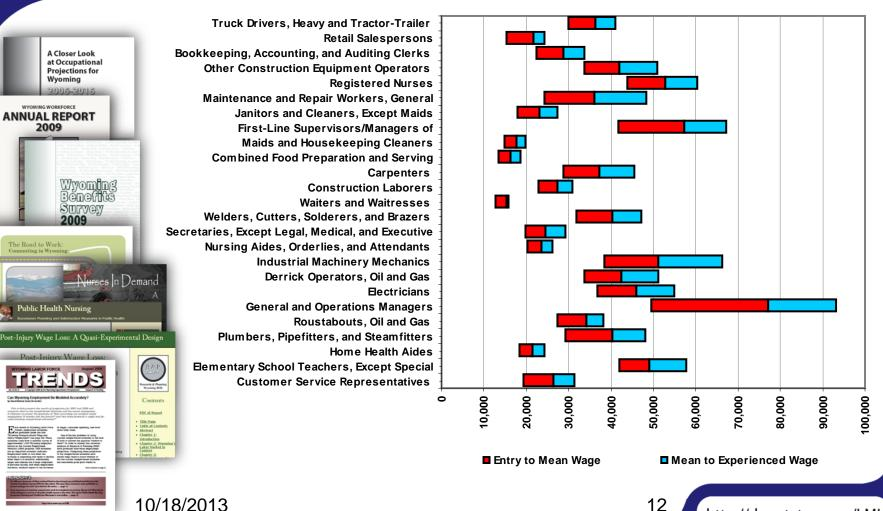
Combining UI/WC Data with OES Data



- ➤ In a nutshell, combining UI/WC tax based industry data with the OES program data are the foundation of occupational projections.
- ➤ The Employment and Training Administration (ETA), Bureau of Labor Statistics (BLS), National Association of State Workforce Agencies (NASWA), and State Projections Workgroup collaborated to create a Projections Suite that is used to produce reliable long- and short-term occupational employment projections.



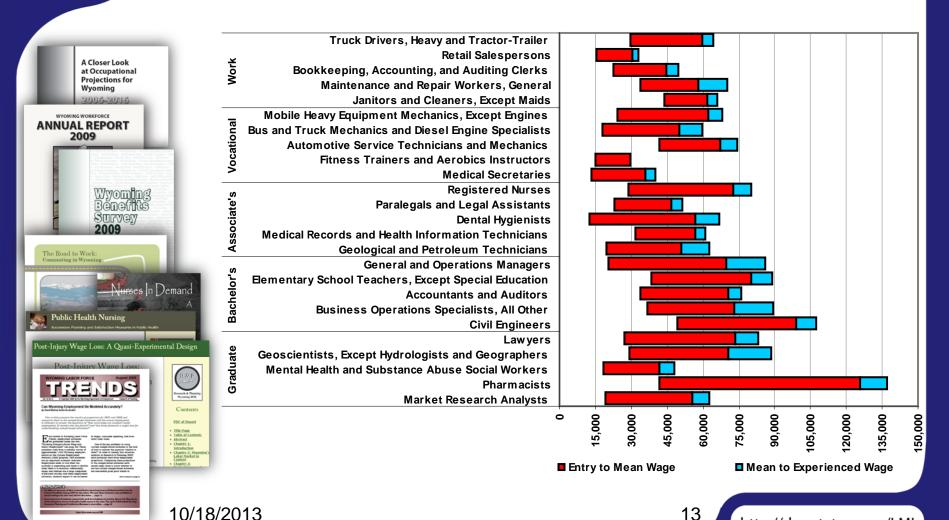
Top 25 Occupations with Highest Projected Net Growth **2006 to 2016 by Annual Wage 2007**





Top 5 Occupations with Highest Projected Net Growth by Typical Education and Annual Wage 2007

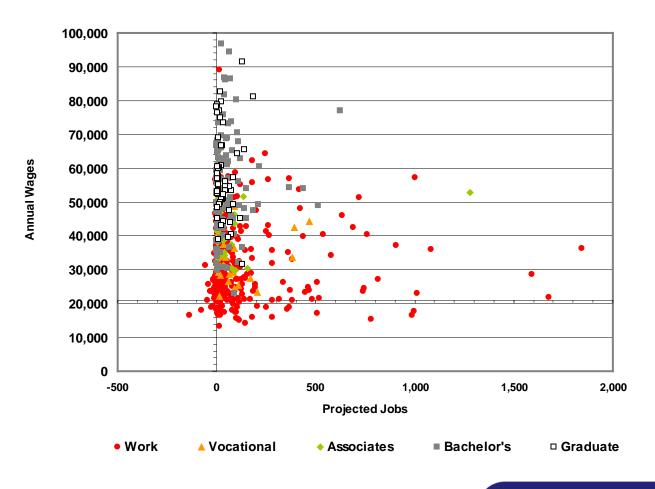
http://doe.state.wy.us/LMI





Scatter Plot of Projected Net Job Growth and Annual Wage 2007 by Education – All Occupations

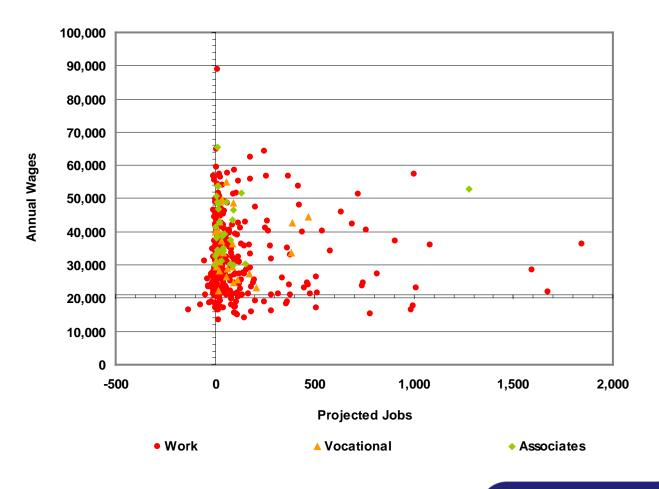






Scatter Plot – Occupations Requiring an Associates Degree or Less

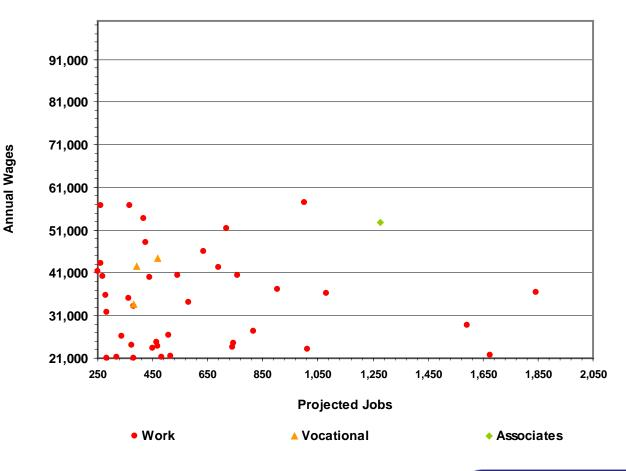






Scatter Plot – Occupations Requiring an Associates Degree or Less, more than 250 Jobs, and above Federal Poverty level in 2008





Research & Planning: Your Source for Wyoming Labor Market Information



Occupations Requiring an Associates Degree or Less, more than 250 Jobs, and above Federal Poverty level

Typical Education	Occupation	Projected Jobs	Average Annual Wage
01-Work Experience	Truck Drivers, Heavy and Tractor-Trailer	1,842	36,391
	Retail Salespersons	1,676	21,790
	Bookkeeping, Accounting, and Auditing Clerks	1,591	28,666
	Maintenance and Repair Workers, General	1,082	36,086
	Janitors and Cleaners, Except Maids	1,011	23,021
	First-Line Supervisors/Managers of Construction Trades	1,002	57,347
	Maids and Housekeeping Cleaners	997	17,592
	Combined Food Preparation and Serving Workers	988	16,381
	Carpenters	905	37,235
	Construction Laborers	815	27,285
	Waiters and Waitresses	780	15,376
	Welders, Cutters, Solderers, and Brazers	758	40,442
	Secretaries, Except Legal, Medical, and Executive	745	24,513
	Nursing Aides, Orderlies, and Attendants	739	23,672
	Industrial Machinery Mechanics	719	51,282
	Derrick Operators, Oil and Gas	690	42,337
	Electricians	633	46,005







Occupations Requiring an Associates Degree or Less, more than 250 Jobs, and above Federal Poverty level

	т.
A Closer Look at Occupational Projections for Wyoming	01-
2005-2016	
WYOMING WORKFORCE ANNUAL REPORT 2009	
2009	
The first transmiss of	Company of Area Mark Company Area Company
Wyoming Benefits	was finding State
Survey 2009	Name Value - India on - State II - India on - State II - India on - State II - India of State II - India of State II - India State I
2009	
The Road to Work: Commuting in Wyoming	
N. C.	
Nurses n	Demand A
Public Health Nursing Succession Planning and Satisfaction Measures in Public Heal	15
Post-Injury Wage Loss: A Quasi-Experis	mental Design
Post-Iniury Wage Loss:	
WYOMING LABOR FORCE AND MI 2009	(RAP)
es et list classings alle by les Ryssey layered d'Imparised Assent h-Pussey. Can Wyoming Employment Be Modeled Accurately? ly-hard Mried, Sens-bus last.	Wyoning BOE Contents
This critical presents the section of projections by 2005 and 2006 and all continuous continuous and a section of the continuous and analysis and a section of the continuous and analysis are the desirable analysis and the continuous analysis because and sections and places are found from the continuous analysis because and sections and the continuous analysis because and sections and the continuous analysis because and sections and the continuous analysis because and the continuous analysis and the continuous ana	POE of Report Title Pease Table of Contents
The state of the province of the first from the state of	Abstract Chapter 1: Instruction
Statemen STME programs. Oth missions are as an important member and a supervise member and advantage of the programs and a supervise member and advantage of the supervise companying and a supervise companying and a supervise companying and a supervise companying and a supervise company and a supervise companying and a supervise companying and a supervise companying and a supervised and a superv	Chapter 2: Wysming') Lubar Market in Contest Chapter 2: Chapter 2:
STEELESTEE STEELESTEE STEELESTEE STEELESTEELES STEELESTEELES STEELESTEELES STEELESTEELES STEELESTEELES STEELESTEELES STEELES STE	
 An an apparent of power to council is to meet him he below it is morning. State and All Provinging and the conduction of an application from the original has appropriately flower to the original has appropriately flower to the original has a purple of the flower to the original has a purple of the flower to the original has a purple of the flower to the original has a purple of the flower to the original has a purple of the flower to the original has a purple of the flower to the original has a purple of the flower to the original has a purple of the flower to the original has a purple of the original has	10/18/2013
	13/13/2013

Typical Education	Occupation	Projected Jobs	Average Annual Wage
01-Work Experience	Roustabouts, Oil and Gas	579	34,189
	Plumbers, Pipefitters, and Steamfitters	539	40,305
	Home Health Aides	516	21,480
	Customer Service Representatives	509	26,308
	Counter and Rental Clerks	507	17,232
	Teacher Assistants	481	21,263
	Office Clerks, General	467	23,916
	Landscaping and Groundskeeping Workers	464	24,764
	Social and Human Service Assistants	449	23,254
	Sales Representatives, Wholesale and Manufacturing	438	39,861
	Extraction Workers, All Other	424	48,046
	First-Line Supervisors/Managers of Transportation	418	53,738
	Cooks, Restaurant	381	20,974
	First-Line Supervisors/Managers of Retail Sales Workers	381	33,057
	Laborers and Freight, Stock, and Material Movers, Hand	372	23,948
	First-Line Supervisors/Managers of Mechanics, Installers	366	56,799
	Hotel, Motel, and Resort Desk Clerks	365	18,963

18





Occupations Requiring an Associates Degree or Less, more than 250 Jobs, and above Federal Poverty level



Typical Education	Occupation	Projected Jobs	Average Annual Wage
01-Work Experience	Executive Secretaries and Administrative Assistants	361	35,087
	Child Care Workers	359	18,266
	First-Line Supervisors/Managers of Food Preparation	337	26,239
	Receptionists and Information Clerks	318	21,338
	Personal and Home Care Aides	282	21,047
	Cement Masons and Concrete Finishers	282	31,807
	Bartenders	281	16,071
	Excavating and Loading Machine and Dragline Operators	279	35,820
	First-Line Supervisors/Managers of Office	268	40,239
	Service Unit Operators, Oil, Gas, and Mining	262	43,162
	First-Line Supervisors/Managers of Production	260	56,768
	Inspectors, Testers, Sorters, Samplers, and Weighers	251	41,233
02-Vocational Training	Mobile Heavy Equipment Mechanics, Except Engines	467	44,321
	Bus and Truck Mechanics and Diesel Engine Specialists	390	42,542
	Automotive Service Technicians and Mechanics	382	33,590
03-Associates Degree	Registered Nurses	1,278	52,795

RESEARCH & PLANNING: YOUR SOURCE FOR WYOMING LABOR MARKET INFORMATION





