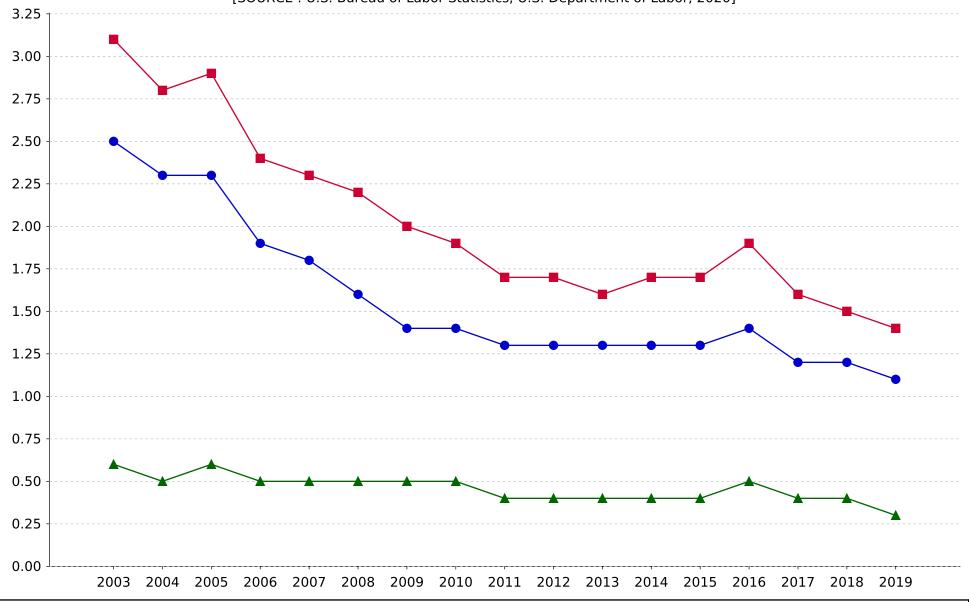
Year	Cases with days away from work, job transfer, or restriction	Cases with days away from work	Cases with job transfer, or restriction
2003	3.1	2.5	0.6
2004	2.8	2.3	0.5
2005	2.9	2.3	0.6
2006	2.4	1.9	0.5
2007	2.3	1.8	0.5
2008	2.2	1.6	0.5
2009	2.0	1.4	0.5
2010	1.9	1.4	0.5
2011	1.7	1.3	0.4
2012	1.7	1.3	0.4
2013	1.6	1.3	0.4
2014	1.7	1.3	0.4
2015	1.7	1.3	0.4
2016	1.9	1.4	0.5
2017	1.6	1.2	0.4
2018	1.5	1.2	0.4
2019	1.4	1.1	0.3

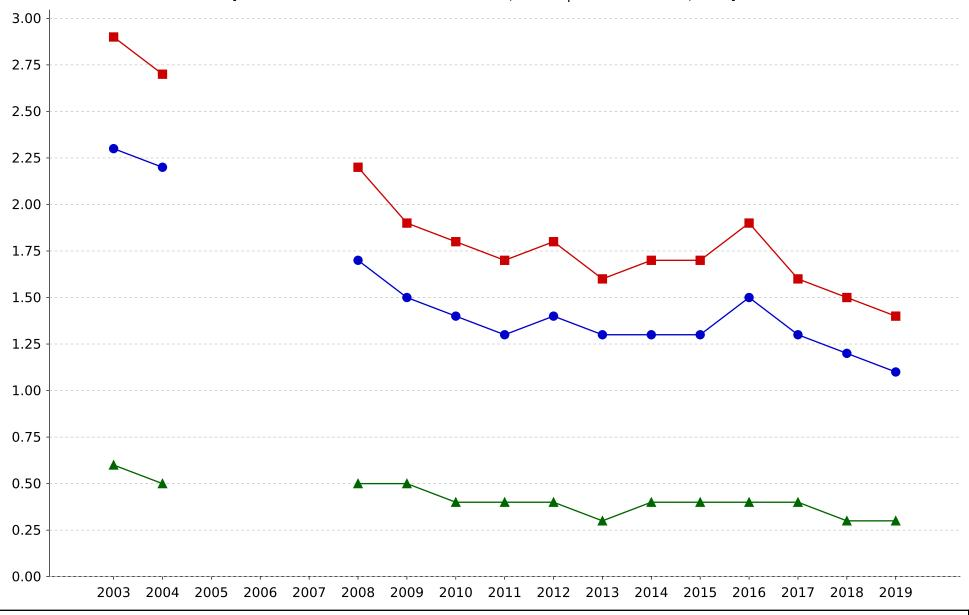


-■ Cases with days away from work, job transfer, or restriction - Cases with days away from work

★ Cases with days of job transfer, or restriction

Year	Cases with days away from work, job transfer, or restriction	Cases with days away from work	Cases with job transfer, or restriction
2003	2.9	2.3	0.6
2004	2.7	2.2	0.5
2005	-	-	-
2006	-	-	-
2007	-	-	-
2008	2.2	1.7	0.5
2009	1.9	1.5	0.5
2010	1.8	1.4	0.4
2011	1.7	1.3	0.4
2012	1.8	1.4	0.4
2013	1.6	1.3	0.3
2014	1.7	1.3	0.4
2015	1.7	1.3	0.4
2016	1.9	1.5	0.4
2017	1.6	1.3	0.4
2018	1.5	1.2	0.3
2019	1.4	1.1	0.3

Nonfatal occupational injury and illness incidence rates by case type, Wyoming, all ownerships, 2003-2019 [SOURCE : U.S. Bureau of Labor Statistics, U.S. Department of Labor, 2020]

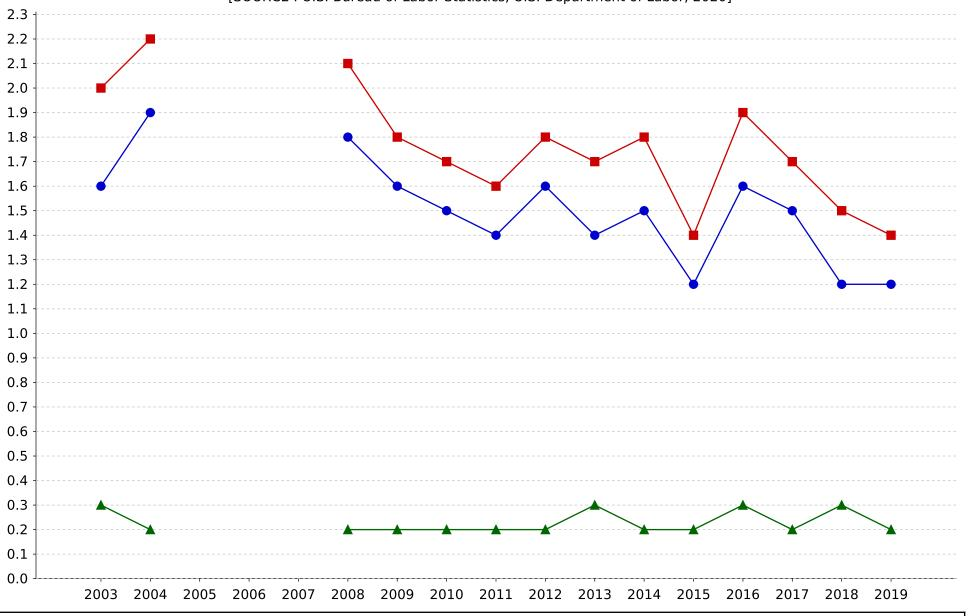


--- Cases with days away from work, job transfer, or restriction --- Cases with days away from work

→ Cases with days of job transfer, or restriction

Year	Cases with days away from work, job transfer, or restriction	Cases with days away from work	Cases with job transfer, or restriction
2003	2.0	1.6	0.3
2004	2.2	1.9	0.2
2005	-	-	-
2006	-	-	-
2007	-	-	-
2008	2.1	1.8	0.2
2009	1.8	1.6	0.2
2010	1.7	1.5	0.2
2011	1.6	1.4	0.2
2012	1.8	1.6	0.2
2013	1.7	1.4	0.3
2014	1.8	1.5	0.2
2015	1.4	1.2	0.2
2016	1.9	1.6	0.3
2017	1.7	1.5	0.2
2018	1.5	1.2	0.3
2019	1.4	1.2	0.2

Nonfatal occupational injury and illness incidence rates by case type, Wyoming, state and local government, 2003-2019 [SOURCE : U.S. Bureau of Labor Statistics, U.S. Department of Labor, 2020]

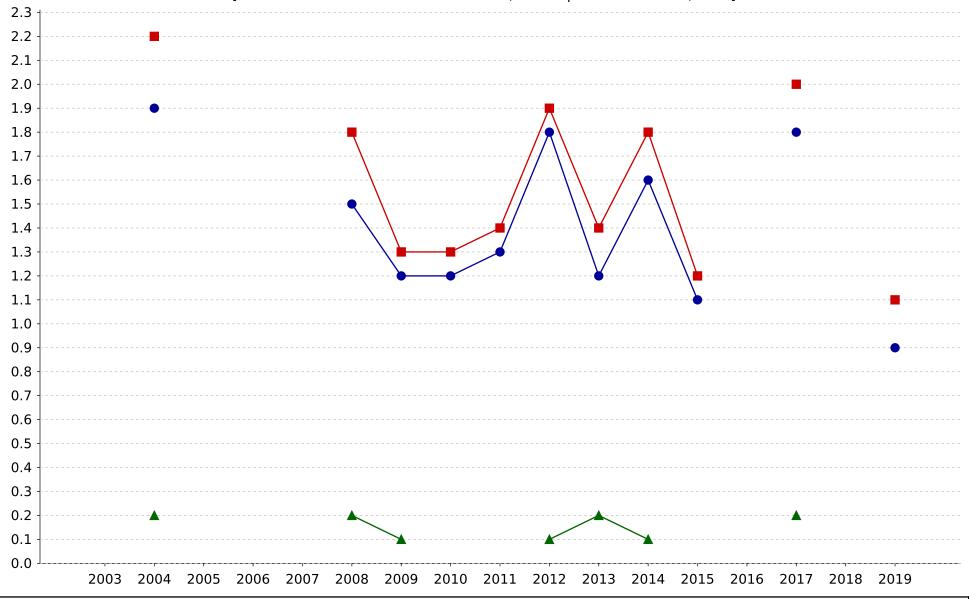


--- Cases with days away from work, job transfer, or restriction --- Cases with days away from work

→ Cases with days of job transfer, or restriction

Year	Cases with days away from work, job transfer, or restriction	Cases with days away from work	Cases with job transfer, or restriction
2003	-	-	-
2004	2.2	1.9	0.2
2005	-	<u>-</u>	-
2006	-	-	-
2007	-	-	-
2008	1.8	1.5	0.2
2009	1.3	1.2	0.1
2010	1.3	1.2	-
2011	1.4	1.3	-
2012	1.9	1.8	0.1
2013	1.4	1.2	0.2
2014	1.8	1.6	0.1
2015	1.2	1.1	-
2016	-	-	-
2017	2.0	1.8	0.2
2018	-	-	-
2019	1.1	0.9	-

Nonfatal occupational injury and illness incidence rates by case type, Wyoming, state government, 2003-2019 [SOURCE : U.S. Bureau of Labor Statistics, U.S. Department of Labor, 2020]

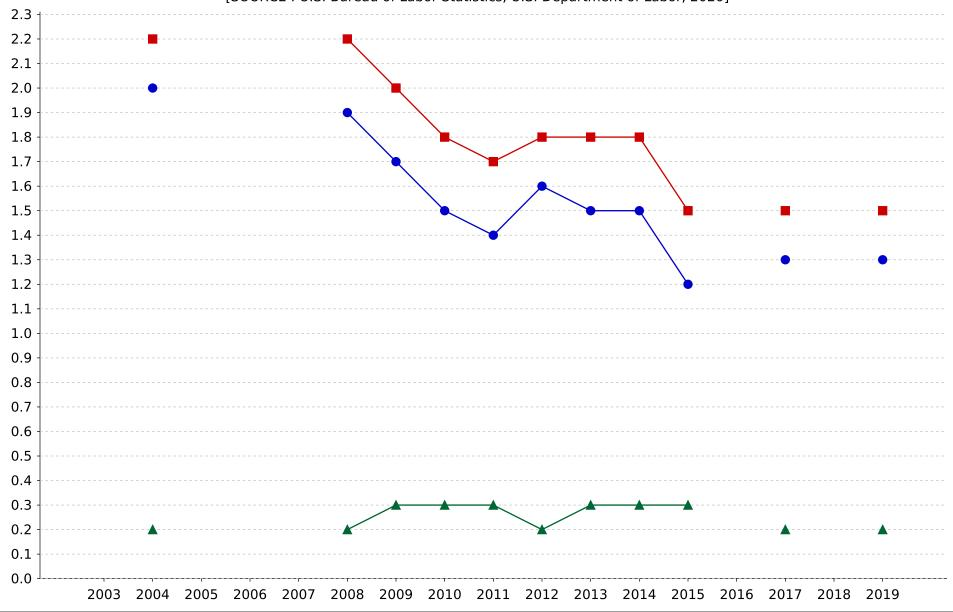


--- Cases with days away from work, job transfer, or restriction --- Cases with days away from work

★ Cases with days of job transfer, or restriction

Year	Cases with days away from work, job transfer, or restriction	Cases with days away from work	Cases with job transfer, or restriction
2003	-	-	-
2004	2.2	2.0	0.2
2005	-	-	-
2006	-	-	-
2007	-	-	-
2008	2.2	1.9	0.2
2009	2.0	1.7	0.3
2010	1.8	1.5	0.3
2011	1.7	1.4	0.3
2012	1.8	1.6	0.2
2013	1.8	1.5	0.3
2014	1.8	1.5	0.3
2015	1.5	1.2	0.3
2016	-	-	-
2017	1.5	1.3	0.2
2018	-	-	-
2019	1.5	1.3	0.2

Nonfatal occupational injury and illness incidence rates by case type, Wyoming, local government, 2003-2019 [SOURCE : U.S. Bureau of Labor Statistics, U.S. Department of Labor, 2020]



--- Cases with days away from work, job transfer, or restriction --- Cases with days away from work

★ Cases with days of job transfer, or restriction